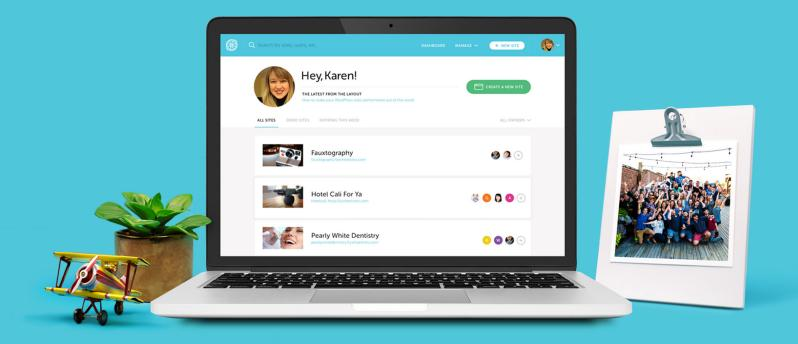
# Getting started with Flywheel







## Hi there, welcome to Flywheel!

We're thrilled to help you build, launch, and manage your WordPress site, and ultimately, help you scale your business!

With this ebook, you'll learn everything you need to know about getting started on our platform, the easy steps you'll follow to take your site live, and how to manage your site for years to come (or rather, how we'll help manage it for you)!

### **GETTING STARTED**:

- 1. <u>Dashboard tour</u>
- 2. <u>Create/migrate a site</u>
- 3. <u>The site dashboard</u>
- 4. <u>A guide to passwords</u>
- 5. Taking your site live
- 6. <u>Collaborating on Flywheel</u>
- 7. <u>Add-ons</u>

# Site Dashboard tour

### First things first, let's take a tour of the dashboard

This is our beautiful dashboard, and it's the default page you'll see whenever you log into your Flywheel account! Here you can view your sites, create new ones, and manage your information.

œ	Q Search	your sites					+ NEW SITE	<b>1</b>
		BECOME AN AGEN	<b>'hitney!</b> CY PARTNER find long-term success with our new and imp	proved Ag	jency		CREATE A N	EW SITE
Q Sea	rch your sites						-\$-	FILTER SITES
Rece	ntly viewe	d						
	's Stargazing stargazing.flywho	eelsites.com	Angel's Spicy Dance Studio spicy-dancer.flywheelsites.com		pril's Photogra		ody's Code	m
All si	tes (78)							
	And the set of the set		Juick clone er.flywheelsites.com				_	9 1 TAG
			Dicy Dance Studio				<	2 1 TAG

In the top right corner of the dashboard is your **User Icon Dropdown**. From here, you can view your profile, billing history, payment methods, check security settings, and view product updates.

SITES	MANAGE 🗸	ADD-ONS	GET HELP	+	NEW SITE
					Profile
					Billing
					Payment Methods
					Security
					Product Updates 1
					Sign out

# The Support Dashboard

### Real help from real humans, 24 hours a day

No matter where you're at in the Flywheel app, you'll be able to access real-time support with a single click via our **Chat Now** feature.

We also created a centralized place right within the <u>help dashboard</u> where you can create, reply to, and close out tickets. This gives you a singular place to keep track of support threads, so there's no more digging through your inbox to find the answers!

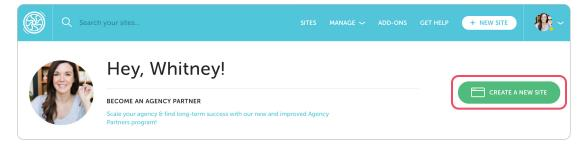
	Search your sites	SITES MANAGE 🗸 ADD-	ONS GET HELP + NEW SITE	<b>1</b> •
	How can we help?		CHAT NOW	
	Open Tickets		+ OPEN A TICKET	
	open Transfer billing question		Last updated Apr. 8, 2020, 8:29pm CST	
	closed Caching issue with my shopping cart		Last updated Dec. 19, 2019, 2:30pm CST	
	closed I need to clone a site		Las' <b>K</b> Flywheel	×
	VIEW AL	LTICKETS	Thanks for stopping by you out today?	! How can we help
	Q Search for the answers you need		Leslie Pedro The team typically repli	Will es in a few minutes.
	Most requested help topics			
https://getflywheel.com/	port o transfer billing you just need to follow these simple steps: /wordpress-support/transfer-billing-client/ know if you have any other questions!	up and Everything amazing, f development >	j you irree l	
- Brandon				ings you here today? bscription questions
			I need technical support	My site is down

2

# **Creating/migrating a site**

# You can add your first site in minutes! Let us show you how.

You can easily create a WordPress site by clicking the **"Create a new site"** button in the main Flywheel dashboard.



Clicking this will take you to a form, where you have a few options:

### **CREATE A BRAND NEW SITE**

If you're starting a new site from scratch, then you can continue filling out the original form on this page. First choose whether you or your <u>Organization</u> will own the site, then at the bottom, you'll see an option to choose the plan on which the new site will be created.

Create a New Site	e			
Select owner and plan				
Who will own this site?	Create a Demo Site Develop your WordPress site locally and then site to hand off billing to your clie			
Me My Organization	Ch	oose a plan to	create a new s	site
Select plan				
Doesn't look like you have any plans.	Choose your plan		Confirm & make payment	
CREATE A PLAN	- A	NOST POPULARI		*.
CANCEL SITE CREATION	Tiny S15/MO 1 included site	Starter \$30/MO 1 included site	Freelance \$115/MO Up to 10 included sites	Agency \$290/MO Up to 30 included sites
2) Setup your WordPress site	CHOOSE PLAN	CHOOSE PLAN	CHOOSE PLAN	CHOOSE PLAN
	5,000 monthly visits 5 GB of storage 20 GB of toindewidth COMPARE FEATURES	25,000 monthly visits 10 GB of storage 50 GB of bandwidth COMPARE FEATURES	100,000 monthly visits 20 GB of storage 200 GB of bandwidth COMPARE FEATURES	400,000 monthly visits S0 GB of storage S00 GB of bandwidth COMPARE FEATURES
	Our product specialists are	ttle more custom? ready to build the plan of your dreams!	1 (40	2) 235-6105 CONTACT U

### **CREATE A DEMO SITE**

If you're building a site for someone else, you can spin up a demo site and later use our Billing Transfer feature to send the bill directly to your client! Just click the "Create a Demo Site" option listed in the sidebar.

Create a New Site	
Select owner and plan	
Who will own this site?	Create a Demo Site Develop your WordPress site locally and then create a demo site to hand off billing to your client.
Me My Organization	CREATE A DEMO SITE

This gives you 14 days to finish up development and show your work to your client. The site won't be live until payment is submitted, but you'll be able to show your clients a password-protected, production-ready version.

### **MIGRATE AN EXISTING SITE**

In the sidebar of the "Create a new site" form, you'll notice an option to migrate an existing site. If you're looking to move a site to Flywheel that already exists somewhere else, we'll take care of the migration for you, for free!

	Create a New Site
<b>₩</b>	
	Create a Demo Site
Let us migrate your site for	
Migrating your site to Flywheel couldn't be easier. W Fill out the form below and we'll get started on y immediately. Oh, and you only pay once the move	Te do it for you. My Organization CREATE A DEMO SITE
immeaiately. On, ana you only pay once the move	is complete:
Type of migration	ok like you have any plans.     Image: Collarge and the plan is a collarge a
Standard Zip Upload WP Engine Wordpre	SS.COM Have an existing alter hat you would like to bring over Up to Flywheet? MIGRATE MY SITE
Current site details	
Site name Current site URL	Migrations typically take one to three
Site name www.yoursite.com	
	business days, but your original site stays
WordPress credentials	live the entire time, so there's no need to
WordPress admin username WordPress admin password	worry about downtime or lost business.
Username Password	worry about downtime or tost business.
Current hosting credentials	After submitting the migration request you can
Current host name Gurrent host username Current host par	just sit back and relax! We'll let you know once the
Company Username Password	migration is complete.

# The Site Dashboard

Now that you've created your first site, you'll see it listed in the Flywheel Dashboard.

Each site will have its own unique dashboard, which we'll call the **Site Dashboard**. After logging in to the **Flywheel Dashboard**, clicking on a site name will bring you to this page.

$\sigma$	uthPaw S	cissors				
OVERVIEW PLUGINS P	ERFORMANCE STATS	BACKUPS STA	GING ADVANC	ED	ξ <sup>6</sup> ζζζζζ (WP A	
Domains				¢	Collaborators	-
Q Search for a domain					Kurt Enpaste kurt@enpaste.com	OWNER
Domain 🗸	DNS Status 🗸	SSL Status 🗸	Registrar 🗸		+ ADD COLLABORATORS	
southpawscissors.xyz Primary	✓ Pointed	ENABLE SSL	Godaddy		SSL Certificates	_
southpaw.flywheelsites.com Temporary	✓ Pointed	🔒 Flywheel	Flywheel	•••	Flywheel	
www.southpawscissors.xyz	✓ Pointed	ENABLE SSL	Godaddy			

### Overview tab

This is the default view when you open a **Site Dashboard**. There are a few important details in this first tab, so let's look at the ones you may need when getting started!

### **WP ADMIN**

The **"WP Admin"** button is listed on the far right of the **Overview** tab, just above the **Domains** box. Click this button to navigate to the back-end WordPress editor for the site.

SouthPaw Scissors	
OVERVIEW PLUGINS PERFORMANCE STATS BACKUPS STAGING ADVANCED	
Domains +	Collaborators –
Q Search for a domain	Wirt Enpaste OWNER

#### DOMAINS

When a new site is created, a randomly generated temporary domain (ending in .flywheelsites. com) is assigned to the site. Until you are ready to assign your own domain to the site, you can use this address to edit or review your site.

DVERVIEW PLUGINS PE	ERFORMANCE STAT	S BACKUPS STA	GING ADVA	NCED		ADMIN   @
Domains				•	Collaborators	-
$Q_{S}$ Search for a domain					Kurt Enpaste kurt@enpaste.com	OWNER
Domain 🗸	DNS Status 🗸	SSL Status 🗸	Registrar 🗸		+ ADD COLLABORATOR	S
southpawscissors.xyz Primary	✓ Pointed	ENABLE SSL	Godaddy		SSL Certificates	
southpaw.flywheelsites.com	Pointed	🔒 Flywheel	Flywheel		35L Certificates	

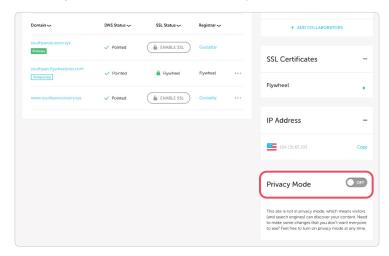
#### **YOUR IP ADDRESS**

Your site's IP address is listed below the **SSL Certificates** box (you will see a flag for the country the data center lives in). You'll need this address for setting up your domain.

tus 🗸	Registrar 🗸	+ ADD COLLABORATO	RS
LE SSL	Godaddy		
vheel	Flywheel	 SSL Certificates	-
meel	riywneel	Flywheel	
LE SSL	Godaddy		
		IP Address	-
		104.131.65.103	Сору

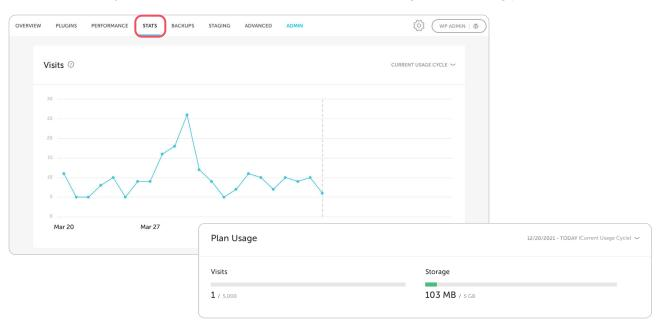
### PRIVACY MODE

The <u>Privacy Mode</u> password protects your site from being seen by visitors or crawled by search engines before you're ready to take it live. This is located just below the site's IP address.



When **Privacy Mode** is on, visitors will be required to enter the username and password listed in these fields before they can view the site. By default, every site will have **Privacy Mode** enabled but can be turned off once the site has been paid for. *See <u>page 11</u> of this pdf for more info on passwords and Privacy Mode!* 

### Stats tab



In the Stats tab, you'll see the site's visits and used/available storage for the billing period.

#### SITE VISITS

When Flywheel measures traffic, we specifically count the number of "visits" to your site in a given month. **We define a visit as: a unique IP address in 24-hour period**. You can learn more about site visit and how they are measured <u>here</u>.

### Backups tab

Rest easy knowing backups are taken nightly and stored up to 30 days! In the <u>Backups</u> tab, you'll find the last 30 backups as well as statistics about each backup.

OVERVIEW	PLUGINS	PERFORMANCE	STATS	BACKUPS ST	AGING ADVANCEE	D ADMIN		{) WP	
Backup	os								•
<b>January 13</b> , 4:01a UTC	, 2022		<b>1</b> Posts	<b>6</b> Pages	<b>11</b> Plugins	<b>1</b> Comments	5.8.3 WP Version	Ç	
January 12, 4:03a UTC	, 2022		<b>1</b> Posts	<b>6</b> Pages	<b>11</b> Plugins	1 Comments	5.8.3 WP Version	Ç	
January 11, 4:02a UTC	. 2022		<b>1</b> Posts	<b>6</b> Pages	<b>11</b> Plugins	<b>1</b> Comments	5.8.2 WP Version	Ģ	•••

### Advanced tab

The **Advanced** tab is home to a number of tools and features. With so many options, it's important to know which ones are right for your site. We have a great guide that explains each of these tools and how to best use them, check it out <u>here</u>.

VERVIEW PLUGINS PERFORMANCE STATS BACKUPS STAGING ADVANCED	🖏 (WP ADMIN   🖉
Quick Actions	WordPress 582 ···
Flush Cache FLUSH CACHE Additionally flush your cache.	Looking flyl You're running the latest and greatest version of WordPress. You can roll back to WordPress 5.7.4 if you are experiencing issues.
Reset WordPress Login Attempts Locked out after too many failed attempts? Skip the waitt	Multisite From Convert your WordPress install into a network of subsites. All subsites share the same database and WordPress core files.
Export Logs We'll send you an email with the logs you need for troubleshooting.	ENABLE MULTISITE
Site Options	PHP Version 74
Staging ON	Woo hoo! Your PHP version is up-to-date and checks out. Nice work.

### Performance tab

With this delightful Add-on, you'll receive reports from our team of experts highlighting site performance, areas of improvement, and actionable recommendations. Learn more here.

### Billing tab

You can view your subscription details and invoices in the **Billing** tab. Hover over the ellipsis in the right corner of **Billing History** to update your payment method, transfer billing, and more.

Billing			Profile	
SUBSCRIPTIONS PAYMENT METHODS			Billing	
			Payment Me	ethods
Subscriptions (2)			Security	
SouthPaw Scissors Tiny Plan			Product Up	dates 1
\$15.00/month   American Express ending in 1111			Sign out	

# A guide to passwords

Get familiar with the passwords you'll use while navigating through the Flywheel dashboard

### YOUR FLYWHEEL USER PASSWORD

This is the login you'll use when you first log in to your <u>Flywheel account</u>. Logging in here will bring you to the main **Flywheel Dashboard**, which is where you'll find all the sites you own, manage, or collaborate on.

FLYWHEEL	Hello again!
Ken created the site Flywheel. Dave pushed changes to production on Flywheel.	þsemarne/Email
	Password
Check out our shiny new Organizations feature, which offers real-time visibility and simplified team management for your projects.	Don't have an account?
000	FORGET YOUR PASSWORD?   HELP

*Bonus: This same login also gives you <u>SFTP access</u> for all the sites you own or collaborate on! No need to remember different sets of credentials.* 

### THE PRIVACY MODE PASSWORD

By default, **Privacy Mode** is enabled on all individual Flywheel sites. It can be found in the site's dashboard under the **Domains** section.

Privacy Mode
This site is in privacy mode, which means visitors land search engines) will not be able to discover your content without entering the password. Ready for the world to see your site? Feel free to turn off privacy mode at any time.
Username
flywheel
Current Password
verdant-eggnog
CHANGE

The username defaults to "Flywheel," and the password defaults to a fun, random two-word

combination. You can also disable **Privacy Mode** as soon as the site's subscription is paid, and you'll want to be sure to do this when you go live so that visitors can see your site.

Sign in			
	outhpawscissors.com tion to this site is not private		
Username			
Password			
		Cancel	Sign In

If you see a pop-up over a white screen when you try to access your Flywheel site, the privacy mode username and password is what you're looking for.

(Note: You may need to disable Privacy Mode before some plugins, themes, and external services, such as speed tests, can communicate with the site properly.)

#### YOUR WORDPRESS PASSWORD

This is the actual login for your site itself; it's where you can enter your credentials to access the WordPress admin area, and make edits to pages, posts, plugins, themes, etc. If you created your site on Flywheel, this is where you'll enter the credentials you chose when the site was first spun up.

Username or Email Address Password Remember Me Log In		
	Username or Email Address	
Remember Me Log In	Password	•
	Remember Me	Log In

You can access the site's WordPress login page through the "**WP Admin**" button in the site's dashboard, or through [your site's URL]/wp-admin, although some security plugins may change this link address.

# Taking your site live

### Ready to go live on Flywheel? Here's how!

Whether you're going to own the site yourself or transfer billing to your client, payment must first be submitted before the site can go live. You can submit payment or <u>transfer billing</u> by going to the **Billing** tab in the site's dashboard.

### TURN OFF PRIVACY MODE

Turning off **Privacy Mode**, or removing the password protection, for your site in Flywheel will be the next step. You can turn the password off from the **Overview** tab for your site. The **"On/ Off"** switch can be found in the bottom right section of the page.

Domain 🗸	DNS Status 🗸	SSL Status 🗸	Registrar 🗸	+ ADD COLLABORATORS
southpawscissors.xyz Primary	✓ Pointed	ENABLE SSL	Godaddy	SSL Certificates -
southpaw.flywheelsites.com Temporary	✓ Pointed	🔒 Flywheel	Flywheel	
www.southpawscissors.xyz	V Pointed	ENABLE SSL	Godaddy	 Flywheel
				IP Address
				104.131.65.103 Cop
				Privacy Mode
				This site is not in privacy mode, which means visitors (and search engines) can discover your content. Nee to make some changes that you don't want everyon to see? Feel free to turn on privacy mode at any time

### ADD DOMAINS

Add any domains you will be pointing at your site to the domain list on the site's page in Flywheel. This includes www.example.com and example.com.

Domains				•	Collabo	orators	-	
$\mathbb{Q}$ Search for a domain							Add a domain	
Domain 🗸	DNS Status 🗸	SSL Status 🗸	Registrar 🗸				Add a domain	
southpaw.flywheelsites.c om	V Pointed	ENABLE SSL	) Flywheel			URL		
Primary					SSL C	www.southpaw	scissors.com	Primary?
						<ul> <li>Also add south</li> </ul>	npawscissors.com	

#### SET PRIMARY

Set the appropriate domain to primary. This will update your site's database to use the correct domain. (Note: if you checked the "**Primary?**" box when you added the domain in the step above, you can skip this; it will already be done!)

	×	
Add a domain	Domains	Ŧ
www.southpawscissors.com Primary?	Q Search for a domain	
ADD DOMAIN	Domain ~ DNS Status ~ SSL Status ~ Registrar ~	
	southpaw.flywheelsites.c om V Pointed ENABLE SSL Flywheel	
	southpawscissors.site CHECK DNS ENABLE SSL Godaddy	
	www.southpawscissors.s ite CHECK DNS ENABLE Delete Domain	

#### POINT DOMAIN DNS

Point your domain(s) at the site's IP address (found directly below the domain list in Flywheel). For more information on how to point DNS at your site, visit our help article on <u>setting up DNS</u>. We also have registrar-specific articles for setting DNS on <u>GoDaddy</u>, <u>MediaTemple</u>, <u>Hover</u>, <u>Namecheap</u>, and <u>Bluehost</u>.

To point your DNS at Flywheel, we recommend the following settings:

Domain	DNS Record Type	Value
example.com	A record	Your Flywheel site IP address
www.example.com	CNAME record	example.com

To see if everything has been set up correctly, head over to our handy-dandy <u>DNS Checker</u> <u>Guide</u>. These resources can tell you if everything's A-OK, or if something isn't quite right.

(Note: DNS changes can take up to 48 hours to fully propagate. Because the change isn't instant, these DNS Health Checkers might take several minutes to begin seeing changes.)

Once you've completed all of these steps, congratulations! Your site will be live on Flywheel. Now let's talk about how you can manage it for years to come, and what we'll do to help.

# Managing your site

Now that your WordPress site is live on Flywheel, managing it will be easier than ever before! From WordPress core updates to nightly backups, we're here to make sure your site is always performing at its best.

### WORDPRESS UPDATES

Whenever there's an update to the WordPress core, we'll automatically update your site to the latest version! This is one of the most important things you can do to keep your site safe and running smoothly, so we roll these updates out on a scheduled basis so you don't have to!

OVERVIEW	PLUGINS	PERFORMANCE	STATS	BACKUPS	STAGING	ADVANCED	ADMIN	
Quick	Actions							WordPress 5.3.2 ···
<b>Flush Ca</b> Manually fli	<b>che</b> ush your cache.					FLU	USH CACHE	Oh snap! Your WordPress version is out-of-date. Use the button below to upgrade immediately.
		gin Attempts failed attempts? Skip th	ie wait!			RESET	ATTEMPTS	NOTE: We will be automatically upgrading sites starting Tuesday, April 14th. <u>Contact support</u> with any questions about site upgrades.

Flywheel updates the WordPress core on the following schedule:

- Security releases (such as 4.7 to 4.71) are automatically installed within 24-72 hours of release.
- Major releases (such as 4.7 to 5.0) are automatically updated within two weeks after release.

You'll always receive an email when updates are completed, plus you can opt-out of major releases if you want more time to perform testing.

WordPress 5.3.2 Manage Updates	
Oh snap! Your WordPress version is out-of-date. Use the button below to upgrade immediately.	Manage WordPress Updates Flywheel will automatically install the following types of WordPress updates:
NOTE: We will be automatically upgrading sites starting Tuesday, April 14th. <u>Contact support</u> with any questions abou site upgrades.	All updates Minor updates only

### STAGING

Next time you redesign your site, don't worry about setting up a development copy or separate server to test things on. With our <u>Staging</u> feature, you can easily keep experiments away from your production site, and simply push features live when you're happy with them.

OVERVIEW PLUGINS PERFORMANCE STATS BACKUPS STAGING ADVANCED ADMIN	ξÕβ (WP ADMIN   Ø
Quick Actions	WordPress 5.8.3 ···
Flush Cache         FLUSH CACHE           Manually flush your cache.         FLUSH CACHE	Looking flyl You're running the latest and greatest version of WordPress. You can roll back to WordPress 5.7.5 if you are experiencing issues.
Reset WordPress Login Attempts Locked out after too many failed attempts? Skip the wait!	Multisite Pree Convert your WordPress install into a network of subsites. All subsites share the same database and WordPress core files.
Export Logs We'll send you an email with the logs you need for troubleshooting. EXPORT LOGS	ENABLE MULTISITE
Site Options	PHP Version 7.4
Staging Turn on a staging copy of your production site.	Woo hoo! Your PHP version is up-to-date and checks out. Nice work.

**Staging** is a safe way to test your site changes. Plus, if you accidentally push something live, you can always roll back to one of those backups we talked about earlier.

OVERVIEW PLUGINS PERFORMANCE STATS B.	ACKUPS STAGING ADVANCED	ADMIN	STAGING	G WP ADMIN
Go Live!			Domain	
Move staging chan	ges to live site		staging.southpaw.flywheelsites.com	
We'll ask what you'd like to include an			104.131.65.103	DNS HELP 义
			WordPress	5.8.2
Staging Actions		Oh snap! Your WordPress version is out-of-date. Use the button below to upgrade immediately.		
Flush cache Empties your staging site's cache.	FU	USH CACHE	UPGRADE TO 5.8.3	
Reset staging environment Create a new staging copy of your live site. The current staging site		T STAGING	PHP Version	7.4

# **Collaborating on Flywheel**

### Transfer billing to a client

### **DEMO SITES**

If the site you're transferring is a **demo site**, you will want to go to the site dashboard and click the **"Set Up Billing"** button in the top right section of the page.

14     Set up billing to take this site live!       DAYS     To disable privacy mode, check out now or transfer billing.       LEFT     To disable privacy mode, check out now or transfer billing.	SET UP BILLING
+ ADD SCREEN SouthPaw Scissors sharp-left.flywheelsites.com	Ø TAGS
OVERVIEW PLUGINS PERFORMANCE STATS BACKUPS ADVANCED	ξÕ} (WP ADMIN   ®)
Domains +	Collaborators –

#### PAID SITE

**If you currently own the subscription and site**, you can also transfer a site from the Billing tab. Hover on the gear icon to the right of **"Billing History,"** and click **"Transfer subscription."** 

	OVERVIEW BILLING HISTORY			ŝ		
	Subscription details		Pay	Change subscription name		
	Your plan		Exp: MAP	Change payment method Update invoice settings		
You will be r	Custom Plan Ausilable sites (Lincluded)	50/MO ~ Upgrade plan Billing transfer Sky's the limit! Transfer billing to a new owner of your choice.				
the <b>"Someo</b>	a few tabbed options. Click <b>ne else″</b> tab to enter your	Who will own this subscription?				
clients email address and an optional message before you send.		, , , , , , , , , , , , , , , , , , , ,	Me or my organization			

Once you send the payment request form, your client will receive an email. By clicking the **"Submit Payment"** button, your client will be prompted to log in or create an account on Flywheel and enter their credit card information.

### Tools for collaboration

#### ORGANIZATIONS

With **Organizations**, all of your team's sites are on a single dashboard, and everyone on your team has access to create sites, push a site to production, or request billing. You'll also be able to gain insights into the progress your team is making in real time. Learn more here.

4	SITES			+ NEW SITE	<b>₽ D</b> ~			
	ളുറ്റു Organizat	ions	(					
	Blueprints							
	Referrals			KU K	urt Enpaste	e Production 🔤		
ADVANCED	ADMIN		<u></u>					
				ACTIVITY MEMBERS	PAYMENT METHODS BILL	LING		
	Domain			Activity		Organization		
	788	staging.southpav	v.flywheels	November 6, 2017			Organization name Kurt Enpaste Production	
				Kurt Enpaste c	reated the organization		Billing email kurt@enpaste.com	
							Slack integration	

### COLLABORATORS

<u>Collaborators</u>, on the other hand, are added to individual sites, one at a time. So if you're working with a partner or pulling in a freelancer to assist with the work, you can add them as a Collaborator to a single site, without giving them access to everything else.

OVERVIEW	PLUGINS	PERFORMANCE	STATS	BACKUPS	STAGING	ADVANCED	ADMIN		1
Domaiı	ns						¢	Collaborators	-
Q Search	for a domain							Kurt Enpaste own	ER
Domain 🗸		DNSS	Status 🗸	SSL	Status 🗸	Registrar 🗸		+ ADD COLLABORATORS	
southpaw.fly Primary	wheelsites.com	✓ Pe	ointed		ABLE SSL	Flywheel	•••	SSL Certificates	-

To add a Collaborator to your site, simply go to the site overview and click **"Add Collaborator."** Just enter their email address and we'll send 'em a message to get started.



Voila! You've successfully built and launched your first site on Flywheel, and we're ready to help you manage it for years and years.

We'll take care of the boring technical stuff, so you can get back to doing what you love – building beautiful, functional sites for your clients.

If you have any questions along the way, feel free to contact <u>support</u>.

Stay fly!

# Add-ons

# Enhance your plan with above-and-beyond services and solutions

### **PERFORMANCE INSIGHTS**

With Performance Insights, you'll receive reports from our team of experts highlighting site performance, areas of improvement, and actionable recommendations.

#### STARTING AT \$25 PER MONTH

LEARN MORE

Includes one site | \$2/mo for each additional site

#### MANAGED PLUGIN UPDATES

Each month, we'll update any plugins on your site to the newest version. Once we're finished, we'll package up a report so you can know exactly what we did and why we did it!

#### STARTING AT \$8 PER SITE

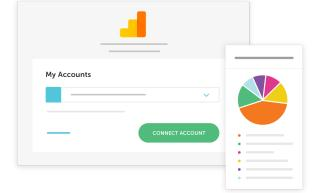
LEARN MORE

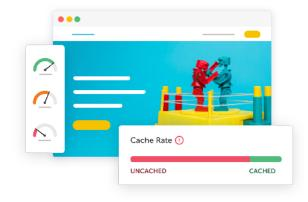
Includes one site | \$8/mo for each additional site

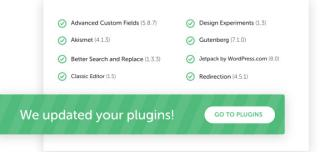
#### **GOOGLE ANALYTICS**

Our Google Analytics Add-on gives you the data to help you discover the key behavior of your users and shape your web strategy to focus on what matters most. All you need is your Google Analytics account to get started!











# Still have questions?

Between our <u>help articles</u>, <u>WordPress resources</u>, and support team of WordPress experts, we're always here to help! Stop wasting time on server management, security plugins, caching, and all those other boring repetitive tasks and instead, get back to doing what you love – building beautiful, functional sites for your clients.

Contact support

